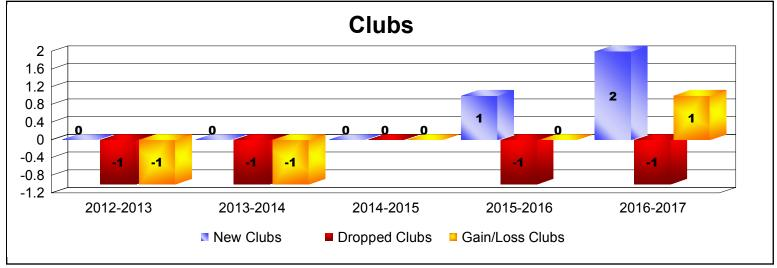
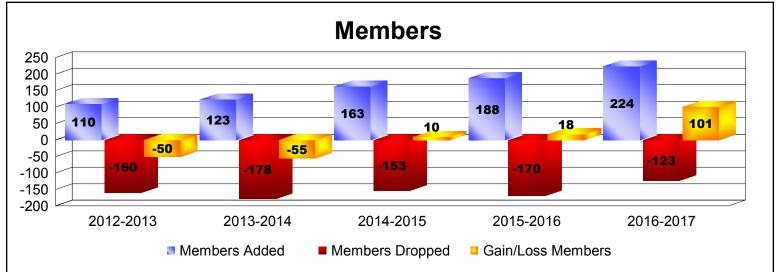
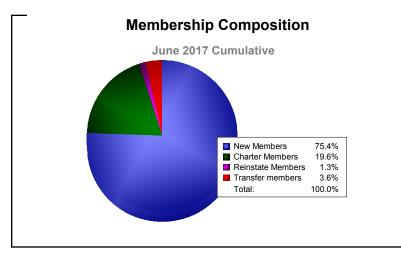
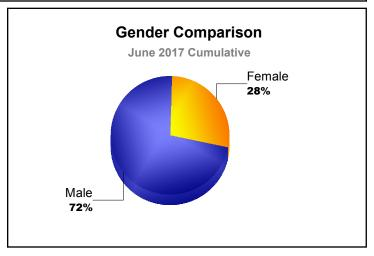
District 5M 5 As of June 2017 Cumulative

Year	New Clubs	Dropped Clubs	Gain/ Loss Clubs	New Members	Charter Members	Reinstate Members	Transfer Members	Total Member Added	Total Members Dropped	Gain/ Loss Members
2012-2013	0	-1	-1	92	1	5	12	110	-160	-50
2013-2014	0	-1	-1	113	0	4	6	123	-178	-55
2014-2015	0	0	0	145	2	5	11	163	-153	10
2015-2016	1	-1	0	143	25	10	10	188	-170	18
2016-2017	2	-1	1	169	44	3	8	224	-123	101
Average	1	-1	0	132	14	5	9	162	-157	5









MBR0065 Page 1 of 1 7/21/2017 12:48:13PM